

CP-D707DW-S



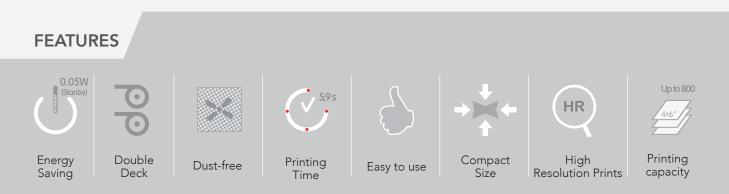
CP-D707DW-S A SINGLE PRINTER WITH DOUBLE THE POWER

The CP-D707DW-S is a double-deck sublimation printer. Both decks can work at the same time, reducing the printing time up to 5.9 seconds*, or they can operate separately to print up to three different formats, depending on the combination of paper inserted.

MAIN FEATURES

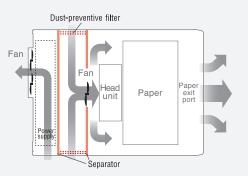
- Printing time
- Dust-free mechanism
- Energy saving
- Double-deck system
- Compact design
- High resolution

*printing time for the 10x15cm (4x6") format.



• Dust-free system

The CP-D707DW-S forms part of the latest generation of Mitsubishi Electric printers. It has in-built separators that are designed to circulate the air more efficiently, keeping the heads separated from the power supply and reducing the concentration of particles in the printing zone.



SPECIFICATIONS

• High resolution


Mitsubishi Electric printers have a new image processing system that makes it possible to reproduce softer edges and more natural pictures at 300DPI.

Energy saving

With consumption of less than one watt, the CP-D707DW-S has a single power supply and is designed to reduce energy consumption up to 96% in sleep mode.

Multiple formats

Depending on the combination of paper that has been inserted in the top and bottom decks, the **CP-D707DW-S** can print out up to four formats. The 10x15cm (4x6"), the 15x20cm (6x8") or the 15x23cm (6x9") simultaneously, and the 13x18cm (5x7") separately.



TECHNICAL SPECIFICATIONS					
Print deck	Double-deck				
Printing Method	Dye Sublimation thermal transfer line 3-color face progressive printing (yellow, magenta and cyan) and surface lamination				
Gradations	256 (8-bit) for each color				
Print resolution	300DPI				
Media performance	Ref. CK-D715 CK-D718 CK-D720 CK.D723	Print Size 10x15cm (4x6") 13x18cm (5x7") 15x20cm (6x8") 15x23cm (6x9")	Total prints 800 460 400 360	Prints × Roll 400 × 2 230 × 2 200 × 2 180 × 2	Print time 5,9s 9,4s 10,6s 11,7s
Photo finishing	Glossy				
Interface	Hi-Speed USB Ver.2.0				
Memory size	8 pictures (for 10x15cm / 4x6" size)				
Dimensions (W / D / H)	275/446/340mm (10.8/17.6/13.4")				
Weight	22kg (48,5lb.)				
Power supply	220-240VAC, 50/60Hz. / 120VAC, 50/60Hz.				
Power consumption	2.6A (220-240VAC, 50/60Hz.)/5.1A (120VAC, 50/60Hz.)				
Accessories	Power cords (for 120 V and 230 V), ink cassette (2), CD-ROM (1), paper flange (2 sets), spacers (4), quick setup guide (1), paper strip bin (2), paper tray (2), cable tie (2), securing band (1), screw for securing band (2)				
Compatibilities	Kiosk gifts / Click				

Mitsubishi Electric Europe CONTACTS		Mitsubishi Electric Europe B.V. Spanish Branch	URL: www.mitsubishidigitalphoto.com
Mitsubishi Electric Europe B.V. German Branch	URL: www.mitsubishi-vis.de	Mitsubishi Electric Europe B.V. Italian Branch	URL: www.mitsubishielectric.it/vis
Mitsubishi Electric Europe B.V. Benelux Branch	URL: www.mitsubishielectric.nl	Mitsubishi Electric Europe B.V. Scandinavian Branch	URL: www.mitsubishielectric.se
Mitsubishi Electric Europe B.V. French Branch	URL: www.vis.mitsubishielectric.fr	Mitsubishi Electric Europe B.V. UK Branch	URL: www.mitsubishielectric.co.uk/vis